
Lorie H. Tudor, P.E. Director







Highway 70



Completed

18 Miles \$79 Million





Interstate 30





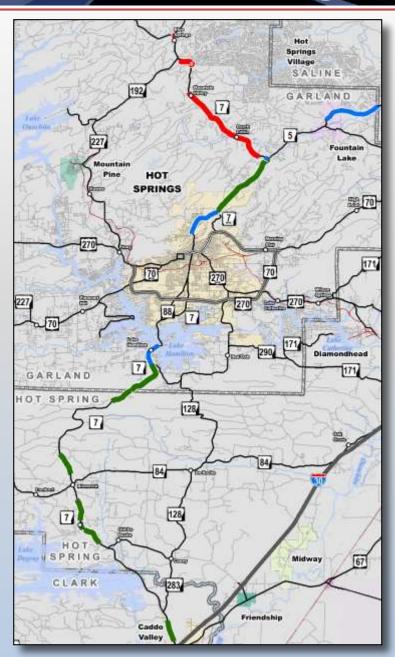
Highway 270



Scheduled
2 Miles
Est. \$10-15 Million



Highway 7 Corridor



Completed

3 Projects 7 Miles \$12 Million

Under Construction

1 Project 4 Miles \$7 Million

Scheduled

3 Projects 13 Miles Estimated \$35 Million



Highway 5



Scheduled

2 Projects 18 Miles Estimated \$12 Million



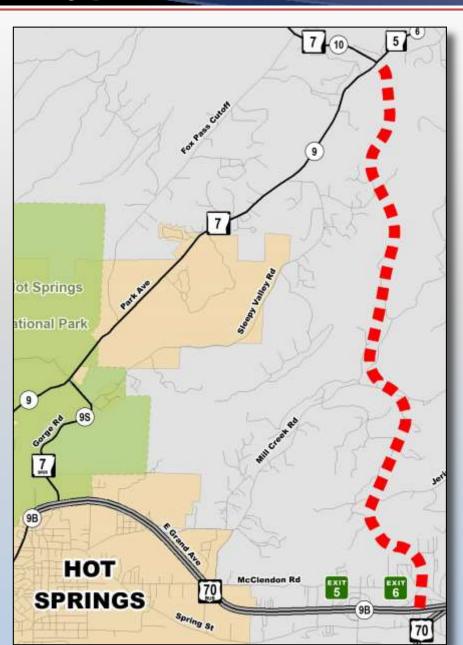


Hot Springs Bypass

Under Construction

1 Project
6 Miles
\$75 Million







Planning Studies

<u>Interchanges</u>

Hwy. 270 West (Albert Pike Rd.)

Hwy. 70 West (Airport Rd.)

Hwy. 88 (Higdon Ferry Rd.)

Hwy. 7 (Central Ave.)

Hwy. 128 (Carpenter Dam Rd.)

Widening

Hwy. 128 (Carpenter Dam Rd.)





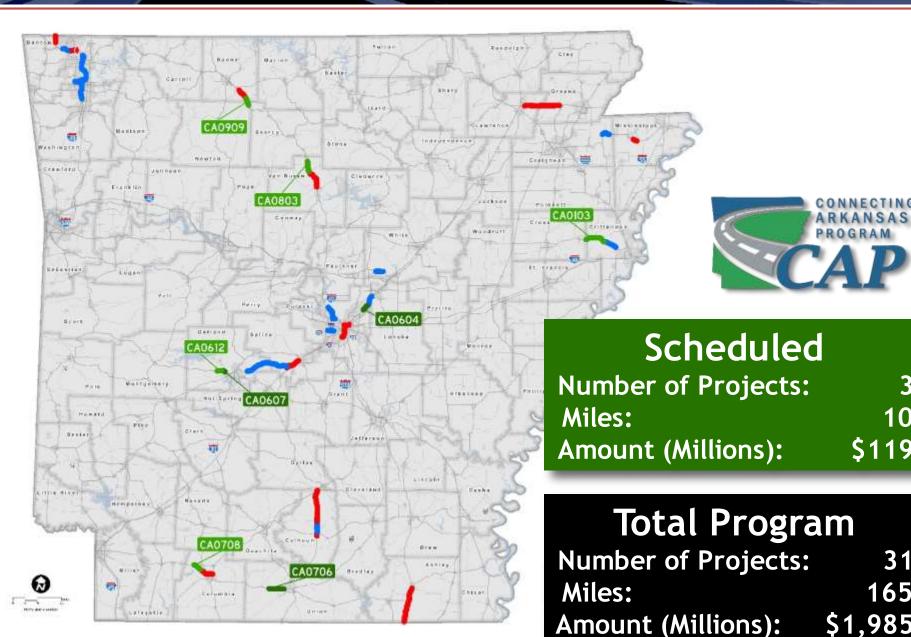


2011 Interstate Rehabilitation Program





2012 Connecting Arkansas Program







November 3, 2020

The Ballot Question: Issue 1

YES



Funding from current sales tax continues after June 2023

NO




Funding from current sales tax terminates after June 2023

The 10-Year Shortfall

\$9.3 Billion in Needs

\$4.5 Billion in Available Revenue

\$4.8 Billion Shortfall



What's the Right Annual Amount?

Highway Funding Working Group \$400 Million

Arkansas State Legislative Audit \$478 Million

Governor's Highway Funding Plan \$300 Million



"An efficient transportation system is critical for Arkansas' economy and the quality of life of the state's residents."

Governor Asa Hutchinson

Governor's Long Term Highway Funding Plan

Act 416 of 2019

\$ 95 Million

(Immediate Funding dedicated to System Preservation)

Issue 1

\$205 Million

(Funding for System Preservation plus Capital Projects beginning in SFY 2024)

Total for State Highways \$300 Million



Governor's Long Term Highway Funding Plan

Benefits from Additional \$300 Million Per Year

Provide \$8.2 Billion in Economic Activity over 10 Years

Support 3,596 Jobs Each Year*

Maintain Interstates in a State of Good Repair

Increase Safety Improvements

Implement a Second Connecting Arkansas Program (CAP-2)

Repair or Replace Poor Condition and Posted Bridges over 10 Years

Improve Approximately 7,000 Miles of Non-Interstate Highways over 10 Years

*Source: "The Economic Impacts of an Annual \$478 Million Increase in Arkansas Highway, Street and Bridge Construction Investment," prepared by the American Road & Transportation Builders Association (ARTBA), October 2018; data prorated for \$300 million in additional annual revenue.

If Issue 1 Passes

Annual Revenue Expected to be Available in SFY 2024

Act 416 of 2019

\$ 95 Million

Issue 1

\$ 205 Million

Current Construction Program \$ 440 Million

Total

\$ 740 Million



If Issue 1 Passes



10-Year Renew Arkansas Highways Program

Pavement Preservation \$3.0 Billion

Bridge Improvements and Preservation \$1.1 Billion

Interstate Maintenance \$1.0 Billion

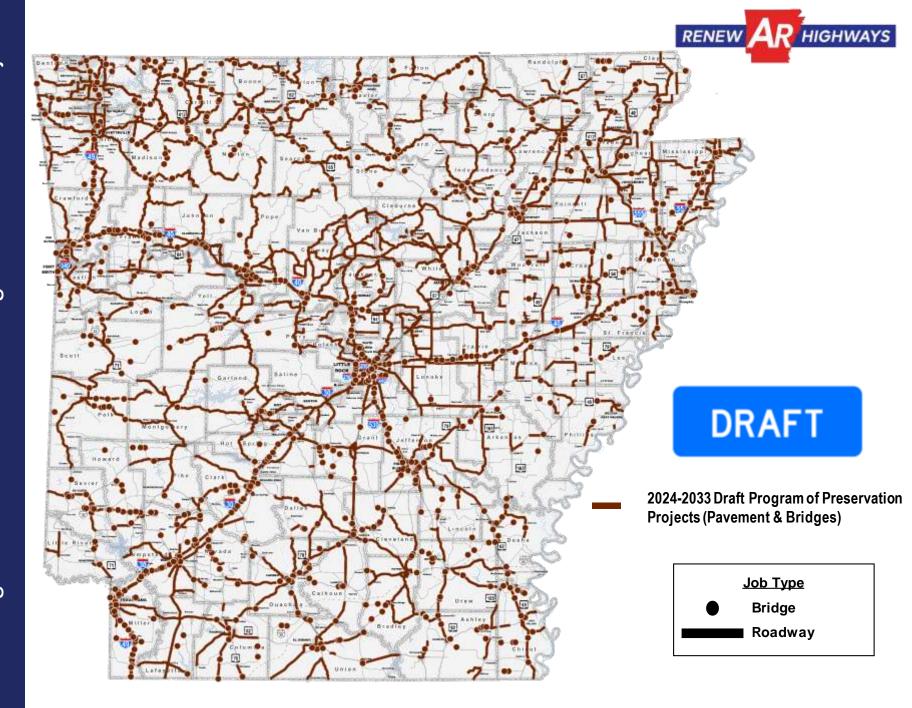
Safety Improvements \$0.5 Billion

Capital and Congestion Relief (CAP-2) \$1.8 Billion

Total

\$7.4 Billion





Second Connecting Arkansas Program RENEW AR HIGHWAYS



Potential Projects

- Second Connecting Arkansas Program
- \$3.0 Billion

 Economic Development, Partnering & Local Congestion Relief

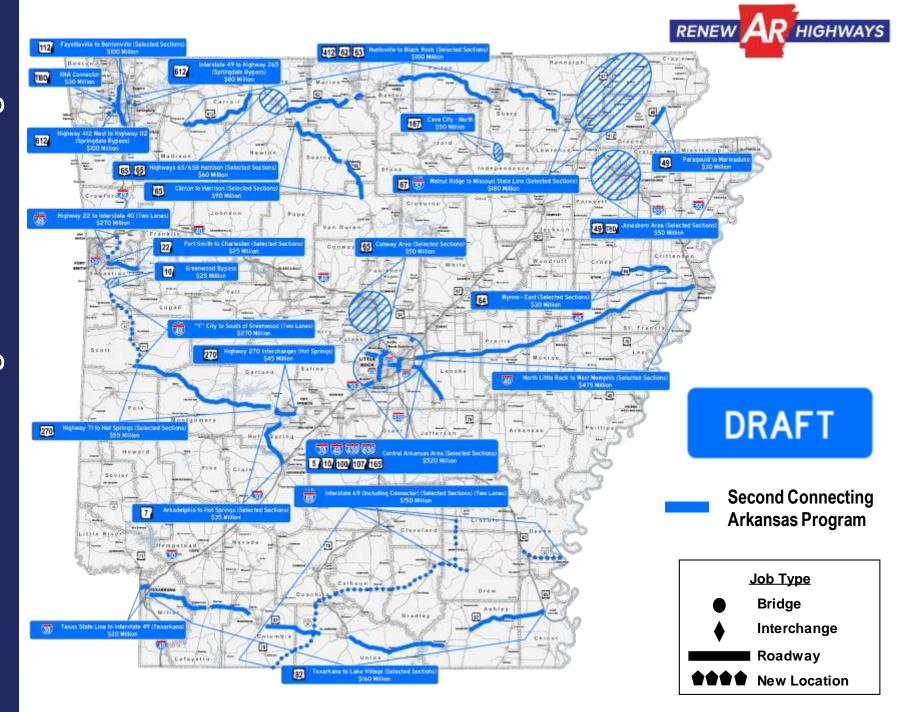
\$ 0.5 Billion

ROW Acquisition & Utility Relocation

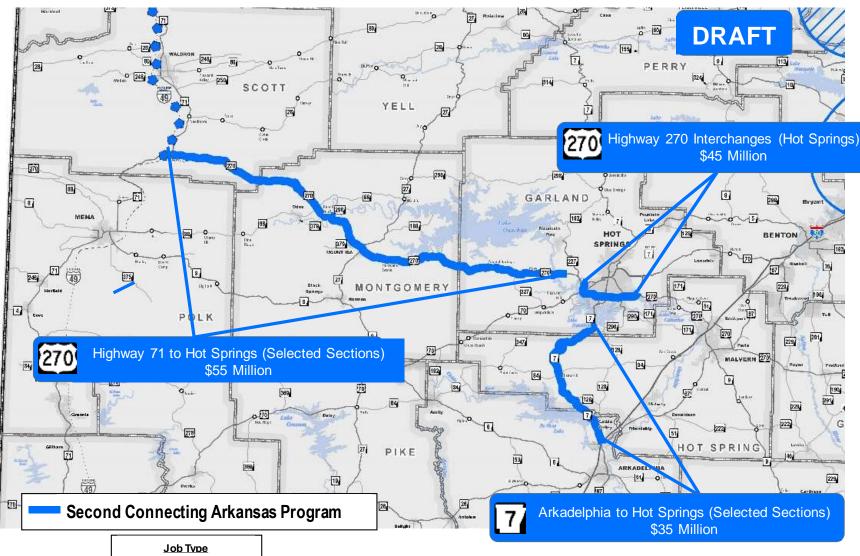
\$ 0.1 Billion



20-Year Total \$3.6 Billion







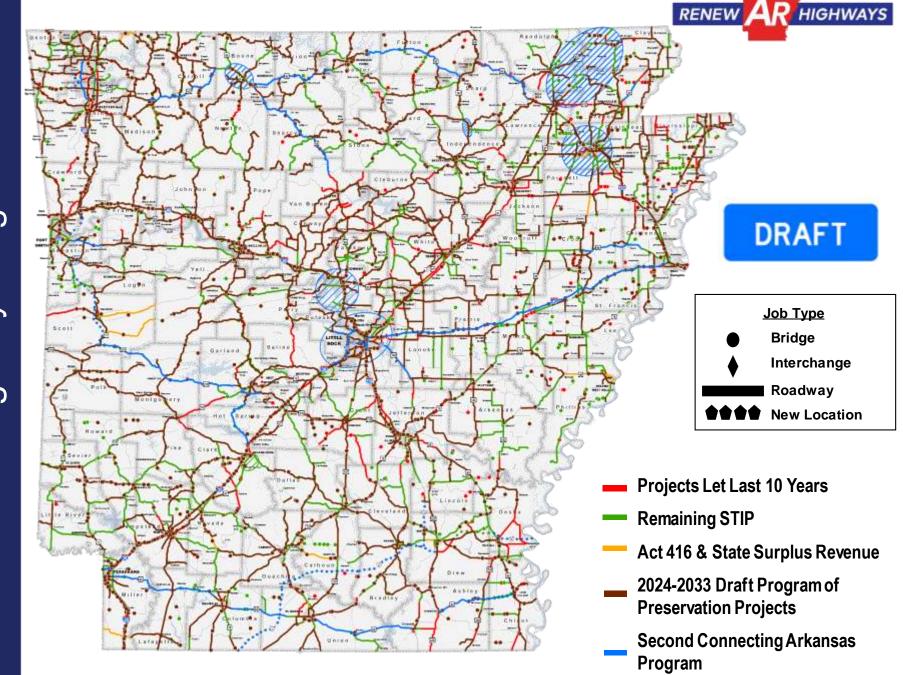
Job Type

■ Bridge

Interchange

Roadway

New Location





Annual Revenue Expected to be Available in SFY 2024

Act 416 of 2019

\$ 95 Million

Proposed Amendment

Current Construction Program \$440 Million

Total Available SFY 2024

Nearly 30% Less



10-Year Plan

Bridge Improvements and Preservation

Interstate Maintenance

Safety Improvements

Capital and Congestion Relief (CAP-2)

THE DILL

\$1.0 Pinon

\$0.5 Billion

\$1.8 **billion**

Total

\$\$735 Billion





Turnback to Cities

2023 - \$150 Million

2024 - \$106 Million

Nearly a 30% Reduction

Turnback to Counties

2023 - \$150 Million

2024 - \$106 Million

Nearly a 30% Reduction



Garland County

2023 - \$3.9 Million

2024 - \$2.8 Million

Loss of Funding – \$1,100,000 Per Year

City of Hot Springs

2023 - \$2.8 Million

2024 - \$2.0 Million

Loss of Funding – \$800,000 Per Year

Issue 1 – Educate Voters



Economy / Jobs / Safety / State of Good Repair



Lorie H. Tudor, P.E. Director

